Expra Congress

Jonas Beck Viktoria Gochmann Anne-Raphaëlle Richoz

UNI FR UNIVERSITÉ DE FRIBOURG UNIVERSITÄT FREIBURG

Poster guidelines
Poster examples are shared by Dr Juliane Britz
May, 5, 2020



Expra Congress

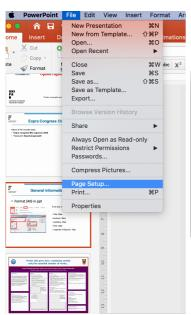
Name of the moodle class:

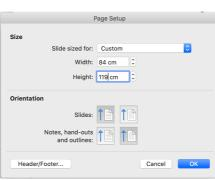
• ExPra Kongress DE [FS 2020]



General information

Format (A0) in ppt





Font size recommandations:

• Title: 85pt


• Author(s): 56pt

· Subtitles: 36pt

• Text: 28pt

• Legends of figures: 18pt

Exceptionnaly, as the congress is online, if you prefer, you can also use a landscape format




Poster title goes here, containing strictly only the essential number of words...

Author's Name/s Goes Here, Author's Name/s Goes Here

Address/es Goes Here, Address/es Goes Here


Address/es Goes Here, Address/es Goes Here


The contract of the contract




Dissociating Retinal Eccentricity and Covert Spatial Attention Effects on Visual Evoked Potentials: A Gaze-controlled ERP Study

Juliane Britz¹, Doron Ariav², Pnina Rappel², Leon Y Deouell² ¹University of Fribourg, Switzerland, ²The Hebrew University of Jerusalem, Israel









Why a poster?

- To explain the rationale of your study
- To present your research question
- To communicate your results in a clear and concise way
- The different parts of your poster are:
 - Title
 - Introduction
 - Methods
 - Results
 - Discussion / Conclusions
 - References



Title

- Should summarize the project with a focus on the results
- Your name should be written under the title (see examples above)



Introduction

- Provides the theoretical background
- · Defines the research question as well as the rationale for the study

Methods

- This section answers the question, "what did the researchers do?"
- Figures, illustrations, images, drawings are here relevant in order to illustrate different important aspects of the experimental procedure /paradigm / methods (see examples below).
- The methods used are reported (EEG, eye tracking, behavioral measures, questionnaires etc)

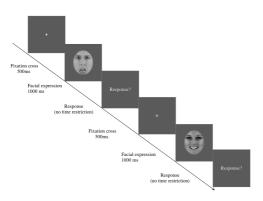


Figure X. A schematic illustration of the experimental procedure.



Figure Y. Examples of the stimuli used.



Results

- This section clearly reports which data analyses you did and what results you obtained
- If applicable, summary data (means, standard deviations, etc.) are organized in tables, graphs, and figures according to the APA norms.
- Titles and legends accompany all figures / tables and contribute to the clarity of the data.
- If necessary, the result section includes also images, diagrams or drawings that provide additional information useful for data interpretation.



Conclusions / Discussion

- The important findings are summarized
- Conclusions are consistent with the results presented.
- If relevant, you can offer some interpretations of your data and provide some critical insights on the effectiveness or limitations of your study.
- If relevant, you should mention some implications as well as suggestions for future studies



References

References are cited according to the APA norms.



Oral presentation of your poster

- The presentation must be 5 min MAX
- For more information, please refer to the email.



THANK YOU FOR YOUR ATTENTION